



DL-301-WF-IP65 DL-302-WF-IP65 DL-303-WF-IP65 DL-304-WF-IP65 DL-305-WF-IP65 **DL-306-WF-IP65 DL-307-WF-IP65** DL-308-WF-IP65

Remote CO/CO2/HCHO/TVOC/NH3/H2S/Temperature/ Humidity/Dew Point Data Logger Module

■ Features

- Able to record CO, CO2, HCHO, TVOC, NH3, H2S, Temperature, Humidity, and Dew Point Measurements
- Non-dispersive Infrared (NDIR) CO2 Sensor
- 2.8" LCD Touch Screen
- Up to 450,000 Records with Date and Time Stamps
- Touch-screen and Web-based Configuration Interface
- Simple and Powerful Software Utility, iOS App and Android App Included
- Able to Display Multilingual Messages on the Screen
- Supports the DCON, Modbus RTU and Modbus TCP Protocols
- Supports the MQTT Protocol for Ethernet Interface
- Includes RS-485/Ethernet/Wi-Fi Communication Interfaces
- Includes Redundant Power Inputs: PoE (IEEE 802.3af, Class 1) and DC Input
- Compatible with IEEE802.11b/g/n Standards
- Support Infrastructure and Limit-AP Modes for Wireless Networks
- Relay Output for Audible/Visual Alarm or Device Control
- Web-based configuration interface and firmware update via Ethernet
- IP 65 Protection Approval










Introduction

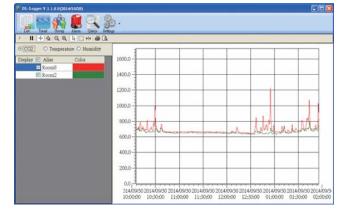
The DL-300-WF-IP65 series is a gas detector monitoring module with Wi-Fi, Ethernet and RS-485 interfaces. It provides a WLAN connection which complies with the IEEE802.11b/g/n standards. With the popularity of 802.11 network infrastructure, the modules make an easy way to incorporate wireless connectivity into monitoring and control systems. The DL-300-WF-IP65 series of Data Logger devices can be used to record CO, CO2, HCHO, TVOC, NH3, H2S, Temperature, Humidity and Dew Point information, including date and time stamps, and are able to store up to 450,000 downloadable records. Real-time data can be accessed from the DL-300-WF-IP65 series Data Logger from anywhere and at any time using the free Windows software, the iOS App or the Android App, as long as they are connected to the same local network as the data Logger. Support is provided for popular industrial protocols such as DCON, Modbus RTU, and Modbus TCP. For Ethernet interface, It also support the emerging machine-to-machine (M2M)/IoT (Internet of Things) connectivity protocol - MQTT. The DL-300-WF-IP65 series Data Logger can be connected via widely used communication interfaces including RS-485, Ethernet, PoE and Wi-Fi, meaning that the device can be easily integrated into existing HMI or SCADA systems, and is easy to be maintained in a distributed control system. The IP65 version of DL-300-WF-IP65 series is designed for industrial applications in harsh environments that provides IP65 grade protection approval. The rugged RJ-45 ensures tight, robust connections, and guarantees reliable operation, even for applications that are subject to high vibration and shock.

Large 2.8" LCD Touch Screen, with clear Color Chart to indicate the CO/CO2 Level

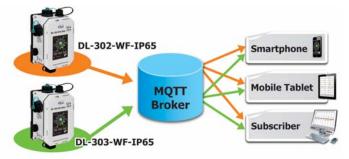


Simple and powerful utility

The DL300 Utility can be used to configure the modules, monitor real-time data, group DL-300 modules so that the status of distribution groups can be viewed and managed. The utility also allows the log data to be downloaded and exported to a .CSV file that can then be imported into any industrystandard software or spread sheet for analysis.



Supports the MQTT Protocol for IoT Applications



Multi-platform Remote Access Software

Real-time data from the DL-300 Data Logger can be accessed from anywhere and at any time using the DL300 Utility, the iOS or Android App, or via a regular web browser, as long as they are connected to the same local



Display Messages in Multiple Languages

The display-message-on-screen function supports multiple language character sets based on UTF-8 encoding. Either pre-configured messages or dynamic messages can be remotely displayed using Modbus commands, or a dynamic message can be sent via the web-based interface.



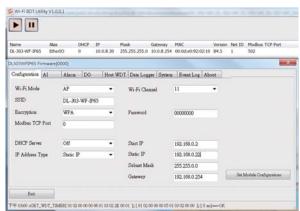
ICP DAS CO., LTD Website: http://www.icpdas.com Vol. 2019.08 1/6 Real-time data from the DL-300-WF series can be accessed from anywhere and at any time using the WF-IIOT-Utility and iOS App.








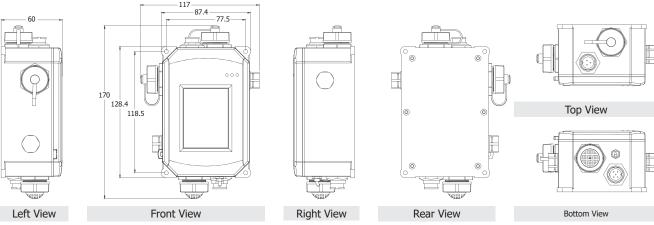
▲ Android APP QR CODE

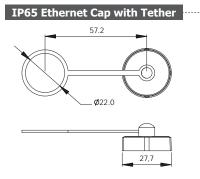


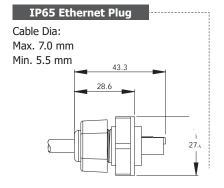
Appearance

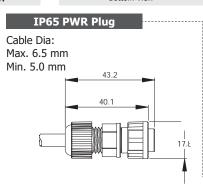


■ Dimensions (Units: mm)









ICP DAS CO., LTD Website: http://www.icpdas.com Vol. 2019.08 2/6



Applications

Mushroom Farm

Mushroom growth yield requires long time to monitor the environment of CO2 concentration, temperature and humidity values, and its growth environment is high humidity condition. The general equipment cannot work in such environment, but the DL-302-WF-IP65 can be used to record CO2, temperature, humidity and dew point information with date and time stamps in the operating temperature from -20°C to +50°C, and are able to store up to 450,000 downloadable records. The WISE-5231-3GWA features timer and schedule functions. It allows user to schedule specific date or time for control logic execution, or perform specific tasks such as time delay. With calendar user interface provided, schedule setting can be more efficient and flexible. This does not require programming, only some simple settings will be able to achieve the farm production control and quality control, production resume ... and so on.



Ammonia and Hydrogen sulfide are two of the most harmful gases in animal farming environment. They will directly affect animals' growth and immunity. Pig farm requires long-term immediate monitoring the environment of NH3 concentration, temperature and humidity values. The general equipment cannot work in such environment, but the DL-305-WF-IP65 can be used to record NH3, temperature, humidity and dew point information with date and time stamps in the operating temperature from -20°C to +50°C, and are able to store up to 450,000 downloadable records . The WISE-5231-3GWA features timer and schedule functions. It allows user to schedule specific date or time for control logic execution, or perform specific tasks such as time delay. With calendar user interface provided, schedule setting can be more efficient and flexible. This does not require programming, only some simple settings will be able to achieve the farm production control and quality control, production resume ... and so on.



ICP DAS CO., LTD Website: http://www.icpdas.com Vol. 2019.08 3/6

■ System Specifications

Model		DL-301- WF-IP65	DL-302- WF-IP65	DL-303- WF-IP65	DL-304- WF-IP65	DL-305- WF-IP65	DL-306- WF-IP65	DL-307- WF-IP65	DL-308- WF-IP65	
System										
CO Alarm	-		-	Yes			-			
CO2 Alarm			Yes	Yes			-			
HCHO Alarm			-		Yes	,	-	Yes	-	
TVOC Alarm			-		Yes		-	I	Yes	
NH3 Alarm			-			Yes		-		
H2S Alarm			- Yes -							
RH/Temperatu	ıre Alarm	Yes								
Real Time Clo	ck	Yes								
Data Logger		Yes, up to 450,000 records								
Relay Output		PhotoMos Relay × 4, 100 VDC @ 1 A								
Communicat	tion									
RS-485 Port		Baud Rate = 1200 ~ 115200 bps								
Ethernet Port		10/100 Base-TX, 8-Pin RJ-45 x1 (Auto-negotiating, Auto-MDI/MDIX, LED indicators)								
Security		IP filter (whitelist) and Password (web)								
Protocol			Modbus	/RTU (RS-485)	, Modbus TCP (Ethernet, Wi-F	i) and MQTT (E	Ethernet)		
Dual Watchdo	g	Yes, Module (2.3 sec), Communication (Programmable)								
Wi-Fi Interfa	асе									
Antenna		Antenna = 1 dBi (PCB Antenna)								
Output Power		18 dBm @ 1 DSSS, 14.5 dBm @ 54 OFDM								
Receive Sensitivity		-95.7 dBm @ 1 DSSS, -74.0 dBm @ 54 OFDM								
Standard Supported		IEEE 802.11 b/g/n								
Wireless Mode		Infrastructure & Limited AP								
Encryption		WEP, WPA and WPA2								
Transmission Range		50 meters (LOS)								
LED Indicate	ors									
PWR		Green for normal operation								
Link		Green for the Ethernet-linked								
S1 ~ S4		Red for an alarm condition								
Main Machin	e Interface									
LCD		2.8 TFT (Resolution 240 x 320 x 16), Defective Pixels <= 3								
Backlight Life		20,000 hours								
Brightness		160 cd/m2								
Touch Panel		Yes								
Electrical										
Powered from	Terminal Block	+12 to +48 VDC								
Powered from PoE		IEEE 802.3af, Class 1 (48 V)								
Power	PoE	3.4 W (Max.)	3.5 W (Max.)	3.5 W (Max.)	2.0 W (Max.)	2.9 W (Max.)	2.9 W (Max.)	2.1 W (Max.)	2.0 W (Max.)	
Consumption	Non-PoE	3.1 W (Max.)	3.1 W (Max.)	3.2 W (Max.)	2.0 W (Max.)	3.0 W (Max.)	3.0 W (Max.)	2.1 W (Max.)	2.0 W (Max.)	
Mechanical										
Installation		DIN-Rail or Wall Mounting								
Dimensions (L x W x H)		170 mm x 117 mm x 60 mm								
Environmen	t									
Operating Temperature		-20 to +50°C								
Storage Temperature		-30 to +75°C								
Humidity		10 to 90% RH, Non-condensing								
Protection Cla	SS	IP65								

ICP DAS CO., LTD Website: http://www.icpdas.com Vol. 2019.08 4/6



■ I/O Specifications

Model	DL-301-WF- IP65	DL-302-WF- IP65	DL-303-WF- IP65	DL-304-WF- IP65	DL-305-WF- IP65	DL-306-WF- IP65	DL-307-WF- IP65	DL-308-WF- IP65	
CO Measurem									
Range	0 to 1000 ppm	-	0 to 1000 ppm			_			
	(Electrochemical)		(Electrochemical)						
Resolution	1 ppm ±5% of	-	1 ppm ±5% of			-			
Accuracy	measured value	-	measured value			-			
Response Time	30 sec	-	30 sec			-			
Warm-up Time	300 sec	-	300 sec			-			
CO2 Measure	ment								
Range	-	0 to 9999 p				-			
Resolution	-	1 p				-			
Accuracy	-		6 of measured lue	-					
Response Time				-					
Warm-up Time	-	60	sec	-					
HCHO Measur	ement								
Danas				0 ppb to 2000			0 ppb to 2000		
Range		-		ppb (Electrochemical)	_	•	ppb (Electrochemical)	-	
Resolution		-		1 ppb	-		1 ppb	-	
				0 ~ 300ppb:			0 ~ 300ppb:		
Accuracy		-		±30ppb > 300ppb : ±10%	-	•	±30ppb > 300ppb : ±10%	-	
Response Time		-		≤60 sec	-		≤60 sec	-	
Warm-up Time		-		180 sec	-	-	180 sec	-	
TVOC Measure	ement								
				0 ppb to 60000				0 ppb to 60000	
Range		-		ppb (MEMS Metal Oxide)		-		ppb (MEMS Metal Oxide)	
Resolution		_		1 ppb				1 ppb	
Accuracy	-			±15%	-			±15%	
Response Time	-			60 sec	-			60 sec	
Warm-up Time	-			180 sec	-			180 sec	
NH3 Measurement									
Range					0 to 100 ppm (Electrochemical)		-		
Resolution					1 ppm				
					±5% of				
Accuracy			•		measured value		-		
Response Time			-		< 40 Sec		-		
Warm-up Time	_		-		60 Sec		-		
H2S Measurer	ment					0 to 100 ppm	I		
Range			-			0 to 100 ppm (Electrochemical)		-	
Resolution			-			1 ppm		-	
Accuracy			-			±5% of		-	
Response Time			_			measured value < 30 Sec		_	
Warm-up Time			_			60 Sec		-	
Temperature	Measurement						<u> </u>		
Range				-20 to	+50°C				
Resolution	0.1°C								
Accuracy	±0.6°C								
Relative Hum	idity Measuren	nent							
Range				0 to 100% RH,	Non-condensing				
Resolution	0.1% RH, Non-condensing								
Accuracy	±5% RH, Non-condensing								
Dew Point									
Range	Range Calculated using temperature and relative humidity								
Resolution	0.1°C								

ICP DAS CO., LTD Website: http://www.icpdas.com Vol. 2019.08 5/6

■ Ordering Information

DL-301-WF-IP65 CR	Remote CO/Temperature/Humidity/Dew Point Data Logger with Ethernet/RS-485/Wi-Fi and PoE (RoHS)
DL-302-WF-IP65 CR	Remote CO2/Temperature/Humidity/Dew Point Data Logger with Ethernet/RS-485/Wi-Fi and PoE (RoHS)
DL-303-WF-IP65 CR	Remote CO/CO2/Temperature/Humidity/Dew Point Data Logger with Ethernet/RS-485/Wi-Fi and PoE (RoHS)
DL-304-WF-IP65 CR	Remote HCHO/TVOC/Temperature/Humidity/Dew Point Data Logger with Ethernet/RS-485/Wi-Fi and PoE (RoHS)
DL-305-WF-IP65 CR	Remote NH3/Temperature/Humidity/Dew Point Data Logger with Ethernet/RS-485/Wi-Fi and PoE (RoHS)
DL-306-WF-IP65 CR	Remote H2S/Temperature/Humidity/Dew Point Data Logger with Ethernet/RS-485/Wi-Fi and PoE (RoHS)
DL-307-WF-IP65 CR	Remote HCHO/Temperature/Humidity/Dew Point Data Logger with Ethernet/RS-485/Wi-Fi and PoE (RoHS)
DL-308-WF-IP65 CR	Remote TVOC/Temperature/Humidity/Dew Point Data Logger with Ethernet/RS-485/Wi-Fi and PoE (RoHS)

Accessories

Mode Name	NS-205-IP67	NS-205PSE-IP67	NS-208PSE-IP67	NS-208-IP67	
Picture		+46 ~ +53	+46 ~ +53		
PoE	_	802.3af x 4	802.3af x 8	-	
Input Voltage Range	$+10 \text{ VDC} \sim +30 \text{ VDC}$ (1 kV Isolated)	+46 VDC ~ +53 VDC		+12 VDC ~ +53 VDC	
Installation	Wall Mounting	Wall Mounting	Wall Mo	ounting	
Dimensions (W x L x H)(Unit: mm)	85 x 76 x 137	85 x 76 x 137	190 x 15	55 x 104	

MDR-60-48	48 V/1.25 A, 60 W Power Supply with DIN-Rail Mounting
DIN-KA52F-48	48 V/0.52 A, 25 W Power Supply with DIN-Rail Mounting
DR-120-48	48 V/2.5 A,120 W Power Supply with DIN-Rail Mounting



ICP DAS CO., LTD Website: http://www.icpdas.com Vol. 2019.08 6/6