



#### Introduction

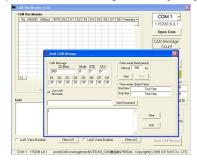
The I-7530A-MR is designed to unleash the power of CAN bus via RS-232/485/422 communication method. It accurately converts messages between CAN and RS-232/485/422 networks. This module let you communicate with CAN devices easily from any PC or devices with RS-232/485/422 interface. The programmable RS-232/485/422 device (For example: PC, PLC or PAC) or Modbus RTU master device can use the serial port to connect to the CAN network via the I-7530A-MR.

CAN Interface	
Controller	Microprocessor inside with 96 MHz
Transceiver	NXP 82C250
Connector	9-pin male D-Sub (CAN_L, CAN_H, N/A for others)
Channels	1
Baud Rate(bps)	10 k, 20 k, 50 k, 100 k, 125 k, 250 k, 500 k, 800 k and 1 M (allow user-defined baud rate)
Protection	3000V <sub>DC</sub> power protection and 3750Vrms photo-couple isolation on CAN side
Terminal Resistor	Selectable 120 $\Omega$ terminal resistor by jumper
Support Protocol	ISO-11898-2, CAN 2.0A and CAN 2.0B
Pin Assignment	C.I.A. DS-102 (CAN_H=7, CAN_L=2)
UART Interface	
Connector	14-pin terminal connector
СОМ	RS-232: TxD, RxD, GND; RS-422: TxD+, TxD-, RxD+, RxD-; RS-485: DATA+, DATA-
Baud rate(bps)	300, 600, 1200, 2400, 4800, 9600, 19200, 38400, 57600, 115200, 230400
Protection	3000V <sub>DC</sub> power protection and 2500Vrms photo-couple isolation on UART side
LED	
Round LED	PWR / CAN / UART
Power	
Power supply	$+10 \sim +30 V_{DC}$
Power Consumption	1.5W
Dip Switch	Init (Firmware Update, Module Configuration)/Normal (Firmware Operation)
Mechanism	
Installation	DIN-Rail
Dimensions	72mm x 118mm x 35mm (W x L x H)
Environment	
Operating Temp.	-25°C to 75°C
Storage Temp.	-30°C to 80°C
Humidity	10~90% non-condensing

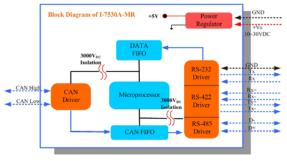
## Hardware Specifications

### CAN Monitor & Data log Tools

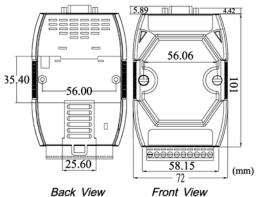
- Show CAN messages in hex or decimal format
- CAN messages with timestamp
- Easy-to-use data logger for the diagnosis of the CAN networks and recording of the received data
- Send the predefined CAN messages manually or cyclically



#### Block Diagram



#### Dimensions (Units: mm)



Application

#### Utility Features

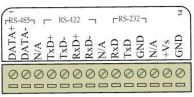
- CAN bus baud rate configuration
- CAN acceptance filter configuration
- RS-232/485/422 baud rate and data format configuration
- RS-232/485/422 communication with checksum function selection
- Communication mode setting
- Easily transmit/receive CAN messages



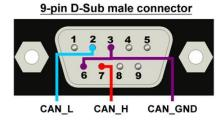
#### Pin Assignments

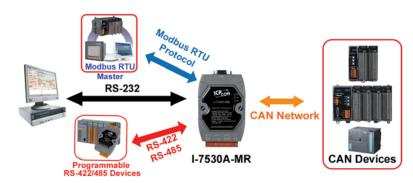


<u>UART</u>



# CAN Bus





## Ordering Information

I-7530A-MR-G CR	Intelligent Modbus RTU to CAN converter (RoHS)
-----------------	--